# **MAJEDIE INVESTMENTS PLC**

# Monthly Factsheet

## **Company Information**

Founded in 1910, Majedie Investments PLC is an investment trust listed on the London Stock Exchange. In January 2023, the Company appointed Marylebone Partners LLP as its investment manager, whilst moving to a 'liquid endowment' strategy designed to deliver attractive real returns. With equities at its heart, the approach is long-term and fundamental. It emphasises differentiated return sources but does not incorporate deeply illiquid or hard-to-value assets. Marylebone Partners draws upon a proprietary ideas network, which the firm's principals have built over several decades at industry-leading firms, to source each portfolio investment.

The Majedie Investments PLC portfolio concentrates on three complementary strategies:

#### **Special Investments**

These are eclectic opportunities with high return potential, including co-investments, thematic funds and special purpose vehicles. These situations are often challenging to access and rarely come to the attention of other investors. All Special Investments are marked to market on a regular basis, and are expected to be monetised within 36 months of initiation.

#### **External Managers**

This strategy involves allocations to leading specialist funds that pursue a fundamental skill-based approach, capitalising on structural inefficiencies in specific niche areas. Each manager in the Majedie portfolio has a distinct style and/or expertise in a geographic region or industry sector. Marylebone Partners has extensive experience of identifying best-in-class funds globally, with a preference for independent owner-operated boutiques whose managers' interests are aligned.

#### **Direct Investments**

This strategy focuses on long-term, non-consensual investments in the public equities of value-creating companies. Portfolio companies have robust growth prospects, good levels of business profitability, and unappreciated earnings power. The selection process targets idiosyncratic bottom-up opportunities, combined to provide high active share and no inherent style or sectoral bias.

#### As at 31 December 2023

#### **Investment Objective**

The Company's investment objective is to deliver long-term capital growth whilst preserving shareholders' capital and paying a regular dividend.

The performance target is to achieve net annualised total returns (in GBP) of at least 4 per cent. above the UK CPI, over rolling five-year periods.

#### **Kev Facts**

Share Price	221p
Market Capitalisation	£117.1m
Total Assets	£158.5m
Shares in issue	52,998,795
Ticker	MAJE.LN
Sector	Flexible
Dividend payable	Quarterly
NAV per Share (Debt at Fair Value)	259.6p
Premium / Discount (Debt at Fair Value)	-14.9%
Debt at Fair Value	£21m
Financial Year End	30 September
AGM	January
Quarterly dividend to 30.09.23	1.8p
Dividends are paid quarterly at 0.75% of NAV	



Price per share and Premium / Discount are based on the Company's estimated Net Asset Value released to the market. Marylebone Partners assumed management of the portfolio on 25 January 2023.

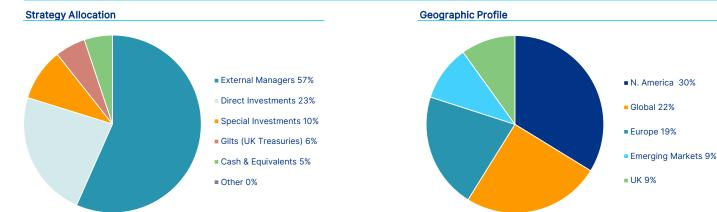
### **Performance Analysis**

	MTD	FY-to-Date 01/10/23 to 31/12/23	3YR (ann.)	5YR (ann.)
Net Asset Value (Debt at FV)	4.9%	8.1%	3.0%	1.3%
Total Shareholder Return	2.6%	13.4%	4.8%	2.7%

Strategy	Current Month		
		Allocation	Contribution
Special Investments		10%	+52 bps
External Managers		57%	+298 bps
Direct Investments		23%	+173 bps
Other		0%	0 bps
Cash & Equivalents*		11%	-37 bps
	Total	100%	+486 bps

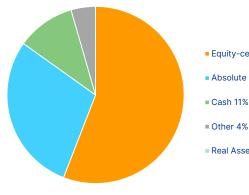
\* Includes gilts, the cost of gearing & expenses

**Exposure Analysis** 



Refers to GICS regional classification (in the case of direct investments), or area of primary geographic focus (in the case of external managers).

#### **Role in Portfolio Classification**



37%

39%

17%

7%

Profi

Then

Co-ir

Co-ir

Co-ir

Co-ir

Cash

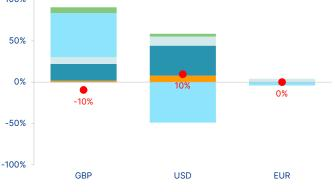
Equity-centric	56%
1 N N N N N N N N N N N N N N N N N N N	

- Absolute Return 29%

0%

- Real Assets 0%

100%



Fair Value Hierarchy <sup>(II)</sup>		Special Investments	External Managers	Direct Investmen	
Level I	35%	Asset Hedge	Others	Cash	
Level II	60%			- 00011	
Level III	5%	A stiller black of Linderson			

Active	INCL	leuges

ment Holdings		Largest External Manager Holdings			Largest Direct Investment Holdings		
file	Holding	Security	Specialism	Holding	Security	Profile	Holding
ematic	1.9%	Silver Point	Credit	5.8%	KBR Inc	Govt Servs	2.0%
-invest	1.8%	Millstreet	Credit	5.8%	Computacenter Plc	<b>Computer Services</b>	1.8%
-invest	1.6%	Helikon Long Short Equity Fund	Regional (Europe)	5.6%	Weir Group	Industrials	1.8%
-invest	1.3%	Contrarian EM Fund	EM Credit	5.5%	Heineken NV	Consumer	1.6%
-invest	1.2%	Paradigm BioCapital	Sector (Healthcare)	4.7%	UnitedHealth Group Inc	Healthcare	1.6%

#### Important Information

Liquidity Analysis<sup>(i)</sup>

Largest Special Investm

<30 days

30-90 days

>365 days

Security

90-365 days

Project Uranium

Project Challenger

**Project Bungalow** 

Project Sherpa

**Project Retain** 

(i) Liquidity analysis assumes a liquidation of all assets under management. For Direct holdings, the days liquidity is calculated at one-third of the three-month average daily trading volume. For external manager and special investment holdings, it is assumed that any applicable soft lock up fees are paid.

(ii) As part of the disclosure requirements for fair value measurements, an entity shall classify fair value measurements using a "fair value hierarchy" that categorises the inputs to valuation techniques used to measure fair value. The fair value hierarchy has three different levels and gives the highest priority to quoted (unadjusted) prices in active markets and the lowest priority to unobservable inputs. Level 1 inputs are quoted prices (unadjusted) in active markets for identical assets and liabilities the entity can access at the measurement date; Level 2 inputs are inputs other than quoted prices included within Level 1 that are observable for the asset and liability, either directly or indirectly and Level 3 inputs are unobservable inputs for the asset or liability. Investments in external funds for which a NAV is calculated on a monthly basis and in which subscriptions and redemptions are permitted on a monthly or quarterly basis have been classified as Level 2, whilst special investments in which there is no observable pricing in markets have been classified as Level 3.

The contents of this report have been issued and approved on 11 January 2024 by Marylebone Partners LLP ("Marylebone") in its capacity as alternative investment fund manager of Majedie Interstinents of units report instruction and approved on in standary 2024 by Marylebone is an under the analyse of the company". Marylebone is registered in England and Males (Company Number: OC381480) and has its registered office at: 65 Compton Street, London, EC1V 0BN, United Kingdom. The Company is registered in England and Wales (Company Number: OC381480) and has its registered office at: 65 Compton Street, London, EC1V 0BN, United Kingdom. The Company is registered in England and Wales (Company Number: OC381480) and has its registered office at: 65 Compton Street, London, EC2M 10S, United Kingdom. Marylebone believes that the information contained on this factsheet is accurate at the date of publication, but accepts no liability for inaccuracy. You should always bear in mind that: the value of investments may fluctuate; past performance is not a guarantee to future returns; the price of shares, and any income from them, can go down as well as up and you may not get back the full amount invested ; the price of the shares in investment trusts is determined by supply and demand and is therefore not necessarily the same as the value of the underlying asset; there is a currency risk when an underlying asset is acquired which is a non-sterling asset; the value of the asset may be offset by a depreciation of the currency of denomination of the asset against sterling, and vice versa.

# Contact Information

The Company Majedie Investments PLC

Dashwood House Old Broad Street London EC2M 1QS Tel: +44 (0)20 3468 9910 Email: wb@marylebonepartners.com www.majedieinvestments.com

#### The Manager Marylebone Partners LLP Second Floor, 35 Portman Square

London W1H 6LR Tel: +44 (0)20 3468 9910 Email: contacts@marylebonepartners.com www.marylebonepartners.com

Press & PR **TB** Cardew

29 Lincoln's Inn Fields London WC2A 3EG Tel: +44 (0)20 7930 0777 Email: majedie@tbcardew.com www.tbcardew.com

Marylebone Partners LLP is authorised and regulated by the Financial Conduct Authority

# **Active Currency Exposure**